Stannington First School Parent/carer information booklet 2021 - 2022 academic year



Learning, caring and growing together

Welcome to Fern class

Meet the staff



Mr Tunesi is the Year 2 class teacher and Deputy Head Teacher. He has a wealth of teaching experience across the school and loves to play football.



Miss Hedley is a teaching assistant. She will also be supporting Fern Class.

Welcome to Fern class (Year 2)

This meeting is an opportunity for us to meet and talk about the following:

- Our class routines
- Our curriculum
- Assessment and pupil progress
- Reading and our new reading journals
- How you can support your child at home
- Online learning opportunities

Year 2: Fern Class									
Drop Off	8:55-9:55	10:05-11:05	11:05-11: 25	11:25-12:30	12:30–1:15	1:15 – 2:40	2:40-3:00	3:00 – 3:15	
8:45 Gates open	Session 1	Session 2	Playtime	Session 3	Lunch 12:30 – 12:55 in 12:55 – 1:15 out	Session 4	School or Class assembly	Story Time	
Mon	ST/HH	ST/HH		ST/HH	HB HH	ST/HH	ST/HH	ST/HH	
	English	Maths		Spelling Bee Group reading Handwriting Phonics		History Geography	celebration assembly 2:40 - 3:05	Story Time	
Tues	ST/HH	ST/HH		ST/HH		ST	ST	ST	
	English	Maths		Spelling Bee Group reading Handwriting Phonics	KT HH	Art/Design Technology	Singing 2.30-3.00	Story Time & reflection	
	ST/HH	ST/HH		ST/HH		ST	ST	ST	
Wed	English	Maths		Spelling Bee Group reading Handwriting Phonics	HB HH	Mental maths	P.E. 2-3	Story Time & reflection	
	НВ	HB		НВ	KT HH	HB/HH	НВ/НН	НВ/НН	
Thur s	English	Maths		Music - Charanga		Forest School	assembly 2:40 - 3:05	Story Time	
Fri	ST/HB	ST		ST		ST	ST	ST	
	Science	Science		Religious Education Spelling Bee	HB AB	Samba 1.30-2.00 PSHE 2:05 - 2:45	Class assembly & reflection	Story Time	

Routines and rewards

Daily routines

- Handwriting (in morning)
- Group reading every day
- Class reading every day
- Storytime before home
- Registration/Lunches/Travel Tracker

Rewards

- Praise
- Prize box
- Head teacher's award
- Extra minutes towards golden time






End of term treats

- Class parties
- Water fights
- Class choice
- (in the past we've even taken year 2 climbing)





Class routines - Homework

Expectation of every child:

- Bug Club
- Times Table Rock Stars
- Reading Books

Little and often! Perhaps 5-10 minutes reading and 5-10 minutes TTRS each weekday.



Additional resources

- Numbots (part of TTRS)
- Online e-library
- Duolingo
- Busy Things (via School360)





Homework - School 360



Sometimes
homework will be
set on google
classroom.

You can access this via school360.

School360 has loads of cool resources and learning games.

Class routines - Pick Up and Drop Off

- Book bags should be brought in every day
- Bikes to be stored safely/correctly
- Stand on the astro if possible





Spelling Bee Weekly Rule





Which spelling is correct?





wen

whn

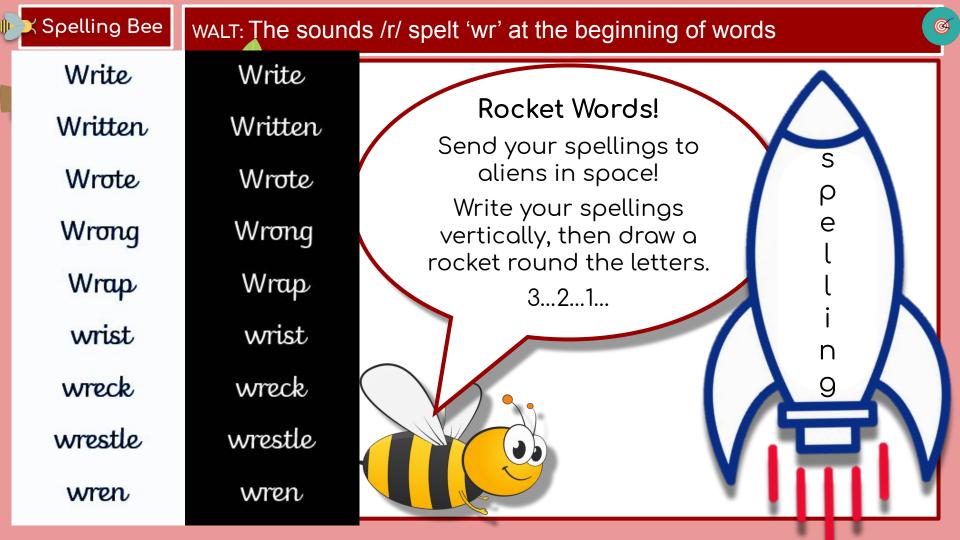
when

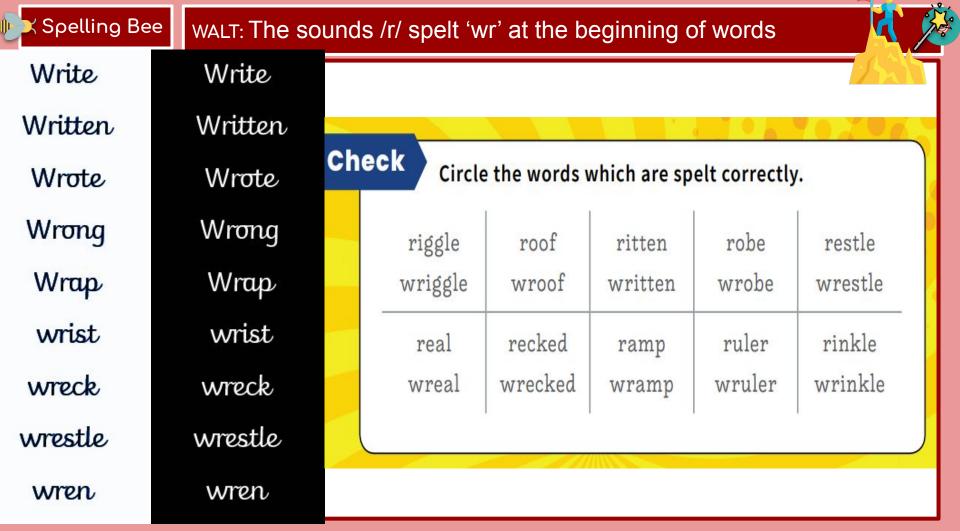


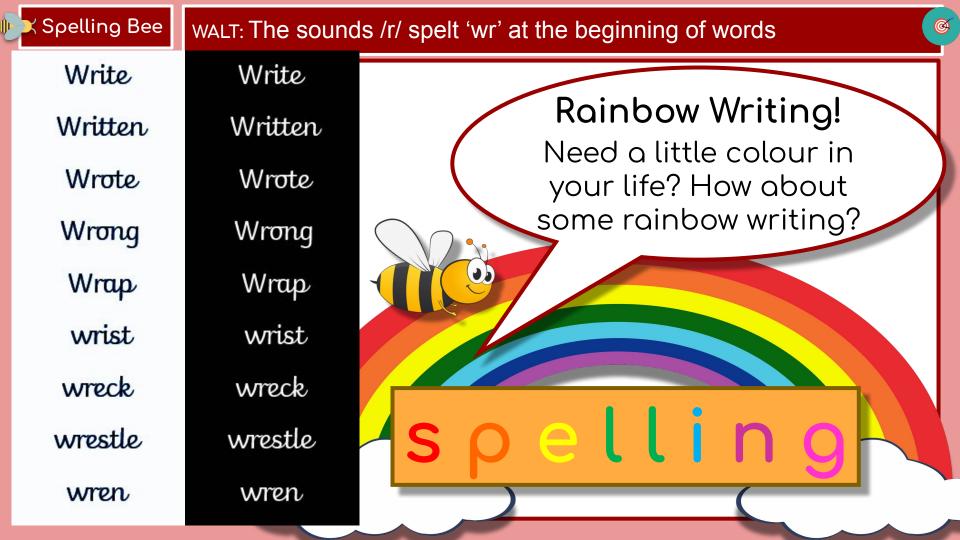


This is how you spell...

wrong







Spelling Bee

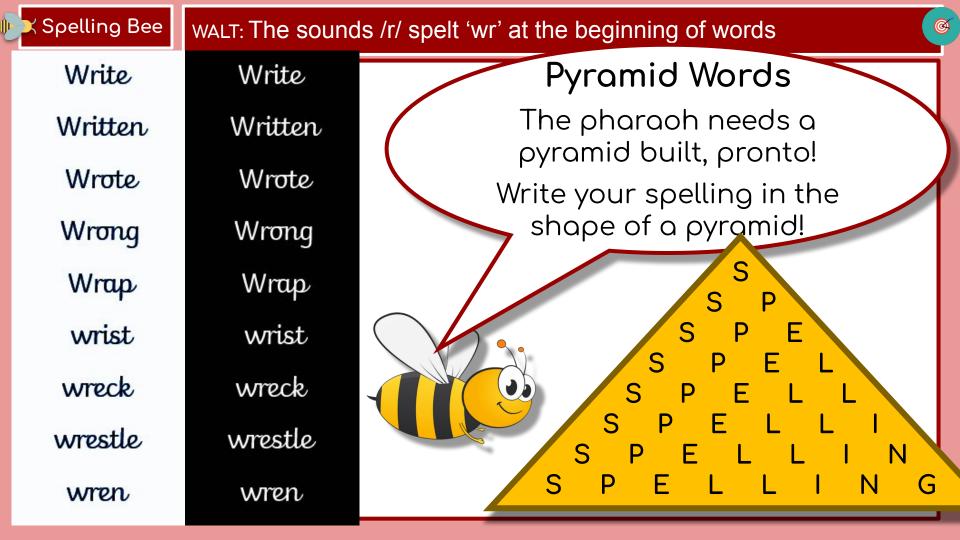
WALT: The sounds /r/ spelt 'wr' at the beginning of words



Write Write Written Written Wrote Wrote Wrong Wrong Wrap Wrap wrist wrist wreck wreck wrestle wrestle wren wren

Below each picture is a word. Use that word in a sentence Use to describe the picture. wren

wreath



Spelling Bee

- Set half termly new rule weekly
- Practice daily in class
- Assessed each Friday spelling bee rounds and text review (practise common exception spellings at home too)
- Paper copy of spelling list sent home each Friday but also available on our class page on the school website.



Example of text review



Year 4 Weekly Review <u>'aw' sound</u>

- Highlight the words in the sentences that are spelt incorrectly.
- Correct the spellings above the word you have highlighted in purple polishing pen.
- · There are 10 words in total that you need to correct!
- In awtumn the leaves start to fall from deciduous trees.
- 2) The astronort walked on the moon.
- 3) The norty child scribbled over her work.
 - 4) They cawght a huge fish in their net.

Assessment

My Progress Goals

At Stannington we use a wide range of assessment techniques to determine the next steps in our pupil's learning. We use both formative and summative assessments to inform our teacher assessments.



Maths Year 2 Progress goals

Writing Year 2 Progress goals

Reading Year 2 Progress goals

Our curriculum

P.E (kit and days)

Forest school days (and kit)

Where information can be found on the website

School blog

Samba(Friday)

Singing (Tuesday)

Long Term Plan

Autumn Term 1

English: Key texts & Writing Outcome: Getting ready to write (Recapping Key skills: Full

stops, capital letters, handwriting etc) Key text 1: Poems to perform by Julia Donaldson

Writing Outcome: Poetry in a range of forms

Key text 2: Zeraffa Giraffa by Dianne Hofmeyr Writing Outcome:

Labels and explanations, Reporting events recount Phonics/SPaG:

phoneme frames - constructing sentences. Commas in a list. Nouns and proper nouns. We will learn the spelling rules for:

Recap of Phase 3/4/5 sounds. Blending using

- . The sounds In/ spelt 'kn' and less often 'gn' at the beginning of words
- . The sounds /r/ spelt 'wr' at the beginning of words
- The sound /s/ spelt 'c' before e, i and y
- Common exception words

Reading:

Whole class guided reading: Sentences in Phonics. Poems to perform by Julia Donaldson

Small group guided reading: texts selected from school Guided Reading sets linked to children's book band. We will also read Zaraffa the Giraffa and look at the true story of a giraffe taken from

their home to undergo a journey to France.

Maths: Counting in 2's, 5's and 10's.

Place Value

Addition and Subtraction

Multiplication 0x, 1x, 2x fluency orally and mentally

Science:

Materials and their properties. Pupils will be taught to distinguish between an object and the material from which it is made. We will identify and name a variety of everyday materials, including wood, plastic, glass, metal, water, and rock. We will describe the simple physical properties of a variety of everyday materials and compare and group together a variety of everyday materials on the basis of their simple physical properties.

History: The Great Fire of London In lessons we will learn:

- To understand where and when the Great Fire of London started.
- To understand the events of the Great Fire of London. · To find out why the fire spread so quickly and
- staved alight for so long. To say why Samuel Pepys' diary was significant.
- To compare modern day firefighting techniques and the ones used in 1666.




Fern Class Y2- Long Term Overview 2021 - 2022 PSHE: Understanding my place in the class, Computing: Programming and creating shapes Music: Charanga - Hands, feet and heart school and community. using an onscreen turtle. Hands, Feet, Heart is a song written for children to In our weekly Jigsaw lessons we will be focusing (E-Safety underpins all sessions) celebrate and learn about South African Music. This is a six-week Unit of Work. All the learning is on: focused around one song: Hands, Feet, Heart. Identifying hopes and fears for the year ahead Understand the rights and responsibilities of We will be using our positional language and maths The material presents an integrated approach to movement vocabulary to direct a turtle (character) to music where games, the dimensions of music class members Are you worried about anything that might a specific destination. We will learn to unpick (pulse, rhythm, pitch etc), singing and playing happen this year? algorithms and create our own to make it arrive at a instruments are all linked. As well as learning to Can you tell me some good (positive) choices destination. sing, play, improvise and compose with this song, a person can make in school? children will listen and appraise different styles of How do you show you are a good listener? South African music What do you do to get on with other children? If you're worried about something, who can you ask for help in school and at home? Art & Design: Monoprints - inspired by poetry Languages: French-Recap basic greetings Religious Education: How are nature and God connected? Design & Technology: Design a badge for 'be bright be seen week'. Mechanisms: Wheels and axles We will create our own vehicle to help tackle a fire! Physical education: Invasion Games - Tag Rugby Community Environment Challenge We will be learning about how people celebrate As a whole school we will continue to promote the We will be learning to develop a growth mind set and understand that we don't always get things Harvest within our own community and other importance of active travel to school and talk about religions. We will be discussing the importance of it's wider benefits on the environment, our bodies correct first time (it takes practice and real charity and collecting food to donate to our local and minds. Year 2 would like to sow wild meadow resilience and perseverance to accomplish food bank and look at the role nature and God seeds within our new cycle track. something) plays upon our local community.

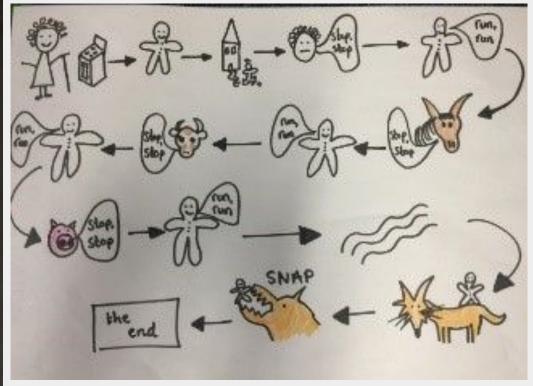
Reading and our new reading journals



Draw a picture and label it to show what might happen next in the story.	Design an alternative book cover for your current book.	3. Make a list of new words you read in this book.	Create a cartoon strip, which shows the main events in the story.
5. Write a letter to the author of the book. Can you think of a question to ask them?	6. Write the blurb for the book, to tell people what it's about and why it is good.	7. Find and make a list of descriptive words and phrases.	8. Draw a story map of the events in order







Supporting your child at home

- Online learning apps- TTRS, Duolingo, Bug Club etc
- Reading at least x3 a week and completing fortnightly activities
- Regularly practising:

weekly spellings common exception words time tables



- school 360 resources/games
- Demonstrating maths/writing/reading skills whenever possible

Additional whole school information

If you have been to a previous meeting this evening, the following whole school information remains the same.

Whole school information

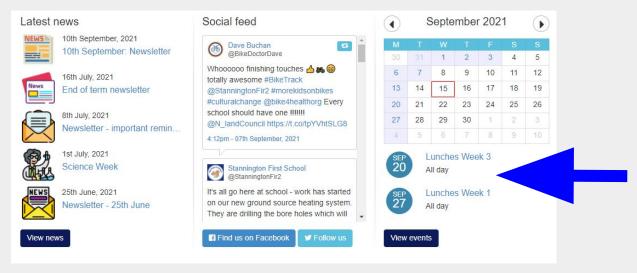
- Messages to school you can pop a post it note in the reading record if it's not urgent. The note will be removed when it has been read. Alternatively email: admin@stannington.northumberland.sch.uk and mark FAO: name. This will be passed on by Mrs Harker
- SEND: our SENDCo is Mrs Bishop who is also a class teacher in Year 4
- Uniform: details of the full uniform are available on the <u>website</u>. Please support us by ensuring your child is wearing appropriate uniform - no earrings or fancy hair bands, plain black shoes

Whole school information: Lunches

 We have a three week menu which is available on the website. The calendar on the front page tells you which week we are on.

 Days can be flexible if you want a combination of school/packed lunch but please give the school notice if you are swapping from school lunch as food is

ordered in advance



Whole school information: Packed lunches/Free school meals

- Please don't pack energy drinks, fizzy drinks or packets of sweets e.g haribo
- A wrapped biscuit e.g, kitkat, single twix etc. is okay but avoid whole bars of chocolate e.g dairy milk
- Pasta or other cooked meals are great in a suitable container
- Try to include some fruit or veg every day
- Please do not include nuts or nut products in packed lunches
- Can your child open everything in their lunchbox? Bear in mind that if you are packing 'frubes' etc they can be difficult to open and there are a lot of children in the hall and it's a busy time for staff
- Ideas are available on the 'Change for Life' website:

https://www.nhs.uk/change4life/recipes/healthier-lunchboxes

Children in Reception, Year 1 and Year 2 are entitled to a 'universal' free school lunch

If your child is entitled to a free school lunch this continues through school. Nobody knows who is entitled to a free school meal so there is no stigma attached to this. If you think you are entitled, please speak to Mrs Harker in confidence and she can support you. Eligibility for FSM means we may be able to support in other ways to e.g. with uniform or other school activities.

Whole school information: Active travel

WE HAVE A BIG AMBITION: EVERY CHILD THAT CAN, WALKS TO SCHOOL

A generation ago, 70% of us walked to school – now it's less than half.

We want to reverse this decline. We want children to be energised and empowered, and to make walking to school their natural choice.

We ask parents to walk with their child to school, if possible. If not, we encourage that you park a short distance from school and then stride or ride the rest of the way. There are two car parks nearby; one is next to the village hall and Ridley Arms pub (our preferred option), the other is next to the church. We have plenty of scooter and bike storage available in school.

We take part in the Living Streets WOW campaign and pupils can earn badges every month if they take part in active travel to school.

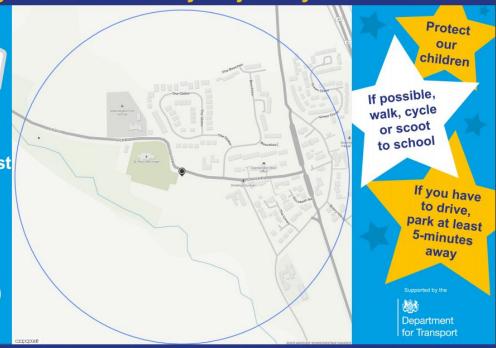
5-MINUTE WALKING BUBBLE

#StaySafeGetActive on your journey to school



Stannington First School





The Ridley Arms car park is less than ten minutes walk from school.

Children arrive energised and ready to learn.

Please be respectful of our neighbours and avoid parking in the Glebe.

We encourage active travel in all weathers - we believe there is no such thing as the wrong weather, just the wrong clothes

For more hints, tips and information please visit www.modeshiftstars.org/staysafegetactive

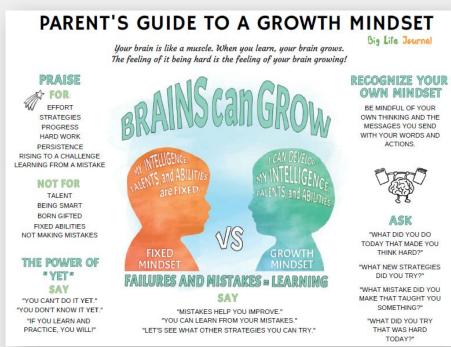
This 5-minute walking zone represents a distance of 400m measured as a straight line, based upon an average walking speed of 3-miles per hour

Developing a growth mindset

Our values: honesty, kindness, perseverance, resilience, respect, teamwork

We encourage all of our pupils to develop a 'Have a Go' attitude and to accept that mistakes are an important part of learning.







Whole school information: reporting illness:

- If your child has prescribed medicine, that requires administration during the day, please complete a consent form and leave it with the medicine, at the school office. Don't send medicine in a book bag. We can store medicine in a fridge if required.
- We can administer calpol for pains e.g aches or sprains but a consent form must be completed and the medicine handed to the office. Liquid paracetamol does not need to be prescribed by a GP. If your child needs paracetamol to control a high temperature, we suggest they remain at home
- If your child has sickness, or diarrhoea
- they must remain at home for 48 hours after the last bout of illness.
- If your child will not be attending school, please inform the school office by 8:30 you can leave a message
- Please try to make medical/dental appointments outside the school day, where possible

Whole school information: Handwriting

- Holding a pencil correctly is very important and it is helpful to reinforce this at home
- We practise the correct letter formation as soon as new letters are introduced
- · Correct number formation is also important
- We add a flick to the end of letters as soon as we start writing them
- We practise joining letters when digraphs are introduced e.g. ay, ow
- This page demonstrates our handwriting style; we don't join from a capital letter or loop our y, g or j
- This is how we teach the following letters: Kk Ff Xx
- Handwriting is expected to be fluent, legible and cursive (joined) by the end of year 2

Whole school information: maths and our calculation policy

- Problem solving and reasoning
- Key maths facts can be reinforced at home using <u>Numbots</u> or <u>Times Tables</u>
 Rockstars
- Our <u>calculation policy</u> is available on the school website and shows how we teach different aspects of maths
- Times Tables by the end of Year 4, pupils are expected to know all the facts for tables x2 to x12
- Year 4 national multiplication check





Whole school information: Music

- We follow a music scheme called Charanga in school information on our website
- Years 1 4 have a weekly 30 minute samba drum lesson
- The whole school also has 30 minute vocal coaching/singing lesson with Ms
 Flora Smith who is a peripatetic teacher





Any questions?

Follow us on Facebook or Twitter - links are on the website homepage

